Student Evaluation of Course and Educator Effectiveness Summary Report Fall 2021 – Summer 2022 Results by Semester

The School's <u>Policy and Procedures on Student Evaluation of Course and Instructor Effectiveness</u> states the Office of Organizational Effectiveness, Planning, and Assessment (OE), will review all student course evaluation results to determine whether any courses or instructors warrant further review or are worthy of recognition (Appendix A).

This report presents a summary of the *Fall 2021, Spring 2022, and Summer 2022* student course evaluation results that met the School's established review criteria. It is important to keep in mind that student course evaluations represent *one* component of an overall course and instructor assessment process. The results do not reflect peer evaluation of instructor teaching effectiveness or a comprehensive, systematic review of a course.

Table of Contents	Page
2021 – 2022 Overview	2
Fall 2021 Student Course Evaluations Summary Report	
COVID-19 Statement and Preface	3
Overview	4
PharmD Program	5
PhD Program	9
MS Program	11
Spring 2022 Student Course Evaluations Summary Report	
COVID-19 Statement and Preface	13
Overview	14
PharmD Program	15
PhD Program	20
MS Program	22
Summer 2022 Student Course Evaluations Summary Report	
COVID-19 Statement and Preface	24
Overview	25
PharmD Program	26
Appendix A: Student Course Evaluations Review Criteria	28

2021 - 2022 OVERVIEW

2021 – 2022 Overall Response Rates						
Fall 2021 Spring 2022 Summer 2022						
School	56.3%	38.4%	50.00%			
PharmD Program	54.5%	36.5%	50.00%			
PhD Program	67.9%	58.5%	n/a			
MS Program	77.4%	49.6%	n/a			

2021 – 2022 Summary of <i>Courses:</i> Fall 2021, Spring 2022, and Summer 2022						
COURSES	Courses Evaluated	Warrant Fur	ther Review	Worthy of Recognition		
COURSES	#	#	%	#	%	
PharmD Program	65	0	0.0%	19	29.2%	
Required	32	0	0.0%	1	3.1%	
Elective	33	0	0.0%	18	54.5%	
PhD Program	30	0	0.0%	6	20.0%	
Required	29	0	0.0%	5	17.2%	
Elective	1	0	0.0%	1	100.0%	
MS Program	17	0	0.0%	7	41.2%	
Required	16	0	0.0%	7	43.8%	
Elective	1	0	0.0%	0	0.0%	

2021 – 2022 Summary of <i>Instructors:</i> Fall 2021, Spring 2022, and Summer 2022						
INSTRUCTORS	Instructors Evaluated*,† Warrant Further Review* Worthy of R		Recognition [¶]			
INSTRUCTORS	#	#	%	#	%	
PharmD Program	182	1	0.5%	125	68.7%	
Required	121	1	0.8%	73	60.3%	
Elective	86	0	0.0%	71	82.6%	
Both (Req + Elec)	25	0	0.0%	19	76.0%	
PhD Program	81	0	0.0%	39	48.1%	
Required	80	0	0.0%	38	47.5%	
Elective	1	0	0.0%	1	100.0%	
Both (Req + Elec)	0	0	0.0%	0	0.0%	
MS Program	20	0	0.0%	9	45.0%	
Required	18	0	0.0%	9	50.0%	
Elective	2	0	0.0%	0	0.0%	
Both (Req + Elec)	0	0	0.0%	0	0.0%	

^{*}Course Directors identify instructors to be evaluated. There is no minimum number of contact hours required to be evaluated.

[†]If an instructor was evaluated in more than one course in a degree program, s/he is only counted once per course type.

^{*}If an instructor met "warrants further review" criteria more than once in a degree program, s/he is only counted once per course type.

If an instructor met "worthy of recognition" criteria more than once in a degree program, s/he is only counted once per course type.

[§]Academic description identifies PharmD year and MS program type ("Res" for residential and "Olo" for online only).

[&]quot;Type "Req" indicates a required course and "Elec" indicates an elective course.



Fall 2021 Student Evaluations of Course and Instructor Effectiveness Summary Report

Fall 2021 COVID-19:

The UNC Eshelman School of Pharmacy transitioned to remote learning for all courses and reduced operations per University guidelines in mid-March 2020 in response to the COVID-19 global health pandemic. This transition impacted instructional practices and the student learning experience beginning the Spring 2020 semester.

This transition in the teaching and learning environment should be considered when reviewing the following results. Student feedback on courses and instructors is one of multiple data sources in review of faculty instructors and curricular quality improvement efforts.

PREFACE

The School's Policy and Procedures on Student Evaluation of Course and Instructor Effectiveness states that the Office of Organizational Effectiveness, Planning, and Assessment (OE), using established criteria, will review all student course evaluation results to determine whether any courses or instructors warrant further review or are worthy of recognition (Appendix A).

This report presents a summary of the Fall 2021 student course evaluation results that met the School's established review criteria. The following tables specify the number of courses and instructors evaluated, the number and percentage of courses and instructors warranting further review; and the number and percentage of courses and instructors worthy of recognition.

It is important to keep in mind that student course evaluations represent one component of an overall course and instructor assessment process. The results do not reflect peer evaluation of instructor teaching effectiveness or a comprehensive, systematic review of a course.

^{*}Course Directors identify instructors to be evaluated. There is no minimum number of contact hours required to be evaluated.

[†]If an instructor was evaluated in more than one course in a degree program, s/he is only counted once per course type.

^{*}If an instructor met "warrants further review" criteria more than once in a degree program, s/he is only counted once per course type.

[¶]If an instructor met "worthy of recognition" criteria more than once in a degree program, s/he is only counted once per course type.

[§]Academic description identifies PharmD year and MS program type ("Res" for residential and "Olo" for online only).

[&]quot;Type "Req" indicates a required course and "Elec" indicates an elective course.

OVERVIEW

Fall 2021 Overall Response Rates			
School 56.3%			
PharmD Program	54.5%		
PhD Program	67.9%		
MS Program	77.4%		

Fall 2021 Courses						
COURSES	Courses Evaluated	Warrant Fur	ther Review	Worthy of Recognition		
	#	#	%	#	%	
PharmD Program	27	0	0.0%	5	18.5%	
Required	17	0	0.0%	0	0.0%	
Elective	10	0	0.0%	5	50.0%	
PhD Program	15	0	0.0%	4	26.7%	
Required	15	0	0.0%	4	26.7%	
Elective	0	0	0.0%	0	0.0%	
MS Program	8	0	0.0%	6	75.0%	
Required	8	0	0.0%	6	75.0%	
Elective	0	0	0.0%	0	0.0%	

Fall 2021 Instructors							
INSTRUCTORS	Instructors Evaluated*,† Warrant Further Review [‡] Worthy of Rec		Recognition¶				
	#	#	%	#	%		
PharmD Program	81	1	1.23%	50	61.73%		
Required	70	1	1.43%	39	55.71%		
Elective	19	0	0.00%	19	100.00%		
Both (Req + Elec)	8	0	0.00%	8	100.00%		
PhD Program	42	0	0.00%	29	69.05%		
Required	42	0	0.00%	29	69.05%		
Elective	0	0	0.00%	0	0.00%		
Both (Req + Elec)	0	0	0.00%	0	0.00%		
MS Program	10	0	0.00%	6	60.00%		
Required	10	0	0.00%	6	60.00%		
Elective	0	0	0.00%	0	0.00%		
Both (Req + Elec)	0	0	0.00%	0	0.00%		

^{*}Course Directors identify instructors to be evaluated. There is no minimum number of contact hours required to be evaluated.

[†]If an instructor was evaluated in more than one course in a degree program, s/he is only counted once per course type.

^{*}If an instructor met "warrants further review" criteria more than once in a degree program, s/he is only counted once per course type.

If an instructor met "worthy of recognition" criteria more than once in a degree program, s/he is only counted once per course type.

[§]Academic description identifies PharmD year and MS program type ("Res" for residential and "Olo" for online only).

[&]quot;Type "Req" indicates a required course and "Elec" indicates an elective course.

PharmD PROGRAM

Fall 2021 Courses						
COURSES	Courses Evaluated	Warrant Fur	ther Review	Worthy of I	Recognition	
COURSES	#	#	# %		%	
PharmD Program	27	0	0.00%	5	18.52%	
Required	17	0	0.00%	0	0.00%	
Elective	10	0	0.00%	5	50.00%	

	Fall 2021 PharmD Program - Courses: Warrant Further Review							
Nº Aca Descr [§] Course № Title Type Course Director Response Rate				Response Rate				
	No PharmD program courses met criteria of warranting further review.							

	Fall 2021 PharmD Program - Courses: Worthy of Recognition							
Nº	Aca Descr§	Course №	Title	Туре	Course Director	Response Rate		
1	PY2	PHCY 851	FOUND AMBULATORY CARE	Elec	Scott, Mollie	50.0% (n=3/6)		
2	PY3	PHCY 811	INFECTIOUS DISEASES	Elec	Marx, Ashley	39.0% (n=46/118)		
3	PY3	PHCY 832	INNOVATIONS IN COMMUNITY PHCY	Elec	Marciniak, Macary	75.0% (n=12/16)		
4	PY3	PHCY 836	SUBSTANCE USE DISORDERS	Elec	Wilson, Courtenay	66.7% (n=26/39)		
5	PY3	PHCY 843	RURAL PHARMACY HEALTH 3	Elec	Kiser, Stephanie	87.5% (n=7/8)		

Fall 2021 Instructors						
INSTRUCTORS Instructors Evaluated*,† Warrant Further Review*		Worthy of F	Recognition [¶]			
INSTRUCTORS	#	#	%	#	%	
PharmD Program	81	1	1.23%	50	61.73%	
Required	70	1	1.43%	39	55.71%	
Elective	19	0	0.00%	19	100.00%	
Both (Req + Elec)	8	0	0.00%	8	100.00%	

^{*}Course Directors identify instructors to be evaluated. There is no minimum number of contact hours required to be evaluated.

[†]If an instructor was evaluated in more than one course in a degree program, s/he is only counted once per course type.


^{*}If an instructor met "warrants further review" criteria more than once in a degree program, s/he is only counted once per course type.

[¶]If an instructor met "worthy of recognition" criteria more than once in a degree program, s/he is only counted once per course type.

[§]Academic description identifies PharmD year and MS program type ("Res" for residential and "Olo" for online only).

[&]quot;Type "Req" indicates a required course and "Elec" indicates an elective course.





	Fall 2021 PharmD Program - Instructors: Worthy of Recognition								
Nº	Aca Descr§	Instructor	Course №	Title	Type	Response Rate			
1	PY1	Anksorus, Heidi	PHCY 500	PHARMACY BRIDGING COURSE	Req	57.0% (n=81/142)			
2	PY1	Hathaway, Nathaniel	PHCY 500	PHARMACY BRIDGING COURSE	Req	57.0% (n=81/142)			
3	PY1	McGinty, Robert	PHCY 500	PHARMACY BRIDGING COURSE	Req	57.0% (n=81/142)			
4	PY1	McLaughlin, Jacqueline	PHCY 500	PHARMACY BRIDGING COURSE	Req	57.0% (n=81/142)			
5	PY1	Persky, Adam	PHCY 500	PHARMACY BRIDGING COURSE	Req	57.0% (n=81/142)			
6	PY1	Savage, Amanda	PHCY 500	PHARMACY BRIDGING COURSE	Req	57.0% (n=81/142)			
7	PY1	Zeeman, Jackie	PHCY 500	PHARMACY BRIDGING COURSE	Req	57.0% (n=81/142)			
8	PY1	McClurg, Mary	PHCY 501	ON BECOMING A PHARMACIST	Req	66.7% (n=98/147)			
9	PY1	Sasser, Caroline	PHCY 501	ON BECOMING A PHARMACIST	Req	66.7% (n=98/147)			
10	PY1	Scott, Mollie	PHCY 501	ON BECOMING A PHARMACIST	Req	66.7% (n=98/147)			
11	PY1	Urick, Benjamin	PHCY 501	ON BECOMING A PHARMACIST	Req	66.7% (n=98/147)			
12	PY1	White, Carla	PHCY 501	ON BECOMING A PHARMACIST	Req	66.7% (n=98/147)			
13	PY1	Cipriani, Amber	PHCY 502	PATHOPHYS HUMAN DISEASE	Req	64.6% (n=95/147)			
14	PY1	Dupuis, Robert	PHCY 502	PATHOPHYS HUMAN DISEASE	Req	64.6% (n=95/147)			
15	PY1	Muluneh, Benyam	PHCY 502	PATHOPHYS HUMAN DISEASE	Req	64.6% (n=95/147)			
16	PY1	Rodgers, Jo Ellen	PHCY 502	PATHOPHYS HUMAN DISEASE	Req	64.6% (n=95/147)			
17	PY1	Sturpe, Deborah	PHCY 502	PATHOPHYS HUMAN DISEASE	Req	64.6% (n=95/147)			
18	PY1	Williams, Dennis	PHCY 502	PATHOPHYS HUMAN DISEASE	Req	64.6% (n=95/147)			
				PHARMACEUTICAL					
19	PY1	Anksorus, Heidi	PHCY 508	CALCULATIONS	Req	57.8% (n=85/147)			
20	PY1	Marciniak, Macary	PHCY 509	IMMUNIZATION CERT TRAIN	Req	66.7% (n=98/147)			
21	PY1	Williams, Dennis	PHCY 509	IMMUNIZATION CERT TRAIN	Req	66.7% (n=98/147)			
				PHARMACEUTICS DRUG		,			
22	PY1	Ainslie, Kristy	PHCY 512	DELIVERY I	Req	57.1% (n=84/147)			
23	PY1	Lai, Samuel	PHCY 512	PHARMACEUTICS DRUG DELIVERY I	Req	57.1% (n=84/147)			
24	PY1	Nguyen, Juliane	PHCY 512	PHARMACEUTICS DRUG DELIVERY I	Req	57.1% (n=84/147)			
25	PY1	Vargason, Ava	PHCY 512	PHARMACEUTICS DRUG DELIVERY I	Req	57.1% (n=84/147)			
26	PY1	Savage, Amanda	PHCY 513L	PHARM COMPOUNDING I:NONSTERILE	Req	55.7% (n=44/79)			

^{*}Course Directors identify instructors to be evaluated. There is no minimum number of contact hours required to be evaluated.

[†]If an instructor was evaluated in more than one course in a degree program, s/he is only counted once per course type.

^{*}If an instructor met "warrants further review" criteria more than once in a degree program, s/he is only counted once per course type.

If an instructor met "worthy of recognition" criteria more than once in a degree program, s/he is only counted once per course type.

[§]Academic description identifies PharmD year and MS program type ("Res" for residential and "Olo" for online only).

[∥]Type "Req" indicates a required course and "Elec" indicates an elective course.

		Fall 2021	PharmD Progr	ram - Instructors: Worthy of Recogn	nition	
Nº	Aca Descr§	Instructor	Course №	Title	Туре	Response Rate
27	PY2	Kiser, Stephanie	PHCY 841	RURAL PHARMACY HEALTH 1	Elec	75.0% (n=3/4)
28	PY2	Savage, Amanda	PHCY 841	RURAL PHARMACY HEALTH 1	Elec	75.0% (n=3/4)
29	PY2	McClurg, Mary	PHCY 851	FOUND AMBULATORY CARE	Elec	50.0% (n=3/6)
30	PY2	Scott, Mollie	PHCY 851	FOUND AMBULATORY CARE	Elec	50.0% (n=3/6)
31	PY2	Anksorus, Heidi	PHCY 601L	PATIENT CARE LAB	Req	38.2% (n=47/123)
32	PY2	Savage, Amanda	PHCY 601L	PATIENT CARE LAB	Req	38.2% (n=47/123)
33	PY2	Campbell, Jay	PHCY 609	US HEALTHCARE SYSTEM	Req	43.1% (n=53/123)
34	PY2	Easter, Jon	PHCY 609	US HEALTHCARE SYSTEM	Req	43.1% (n=53/123)
35	PY2	Scott, Mollie	PHCY 609	US HEALTHCARE SYSTEM	Req	43.1% (n=53/123)
				APPLIED CLINICAL		
36	PY2	Frick, Amber	PHCY 611	PHARMACOLOGY	Req	39.0% (n=48/123)
37	PY2	Hitch, Bill	PHCY 617	PATIENT CARE EXPERIENCE	Req	54.5% (n=67/123)
38	PY2	Kiser, Stephanie	PHCY 617	PATIENT CARE EXPERIENCE	Req	54.5% (n=67/123)
39	PY2	Murphy, Kristin	PHCY 617	PATIENT CARE EXPERIENCE	Req	54.5% (n=67/123)
40	PY2	Rodgers, Phil	PHCY 617	PATIENT CARE EXPERIENCE	Req	54.5% (n=67/123)
41	PY2	Scott, Mollie	PHCY 617	PATIENT CARE EXPERIENCE	Req	54.5% (n=67/123)
42	PY2	Shilliday, Betsy	PHCY 617	PATIENT CARE EXPERIENCE	Req	54.5% (n=67/123)
43	PY2	White, Carla	PHCY 617	PATIENT CARE EXPERIENCE	Req	54.5% (n=67/123)
44	PY2	Williams, Charlene	PHCY 617	PATIENT CARE EXPERIENCE	Req	54.5% (n=67/123)
45	PY2	Fuller, Kathryn	PHCY 630	PHARMACOTHERAPY: APPLIED	Req	39.0% (n=48/123)
46	PY2	Harris, Suzanne	PHCY 630	PHARMACOTHERAPY: APPLIED	Req	39.0% (n=48/123)
47	PY2	Marx, Ashley	PHCY 630	PHARMACOTHERAPY: APPLIED	Req	39.0% (n=48/123)
48	PY2	Murray, Brian	PHCY 630	PHARMACOTHERAPY: APPLIED	Req	39.0% (n=48/123)
49	PY2	Rodgers, Jo Ellen	PHCY 630	PHARMACOTHERAPY: APPLIED	Req	39.0% (n=48/123)
50	PY2	Williams, Dennis	PHCY 630	PHARMACOTHERAPY: APPLIED	Req	39.0% (n=48/123)
51	PY3	Huges, Phillip	PHCY 725	RESEARCH & SCHOLAR IN PHARM II	Elec	68.2% (n=30/44)
52	PY3	McLaughlin, Jacqueline	PHCY 725	RESEARCH & SCHOLAR IN PHARM II	Elec	68.2% (n=30/44)
				RESEARCH & SCHOLAR IN		
53	PY3	Ozawa, Sachiko	PHCY 725	PHARM II	Elec	68.2% (n=30/44)
54	PY3	Smith, H. Eric	PHCY 802	RADIOPHARMACY 2	Elec	18.2% (n=2/11)
55	PY3	Marx, Ashley	PHCY 811	INFECTIOUS DISEASES	Elec	39.0% (n=46/118)
56	PY3	Beck, Shawna	PHCY 812	PEDIATRIC PHARMACOTHERAPY	Elec	20.0% (n=3/15)
57	PY3	Echols, Carmen	PHCY 812	PEDIATRIC PHARMACOTHERAPY	Elec	32.4% (n=11/34)

^{*}Course Directors identify instructors to be evaluated. There is no minimum number of contact hours required to be evaluated.

[†]If an instructor was evaluated in more than one course in a degree program, s/he is only counted once per course type.

^{*}If an instructor met "warrants further review" criteria more than once in a degree program, s/he is only counted once per course type.

If an instructor met "worthy of recognition" criteria more than once in a degree program, s/he is only counted once per course type.

[§]Academic description identifies PharmD year and MS program type ("Res" for residential and "Olo" for online only).

[∥]Type "Req" indicates a required course and "Elec" indicates an elective course.

		Fall 2021	PharmD Prog	ram - Instructors: Worthy of Recogr	nition	
Nº	Aca Descr§	Instructor	Course Nº	Title	Type	Response Rate
				PEDIATRIC		
58	PY3	Guerci, Jack	PHCY 812	PHARMACOTHERAPY	Elec	32.4% (n=11/34)
				PEDIATRIC		
59	PY3	Sutherlan, Ryan	PHCY 812	PHARMACOTHERAPY	Elec	20.0% (n=3/15)
				INNOVATIONS IN COMMUNITY		
60	PY3	Marciniak, Macary	PHCY 832	PHCY	Elec	75.0% (n=12/16)
61	PY3	Wilson, Courtenay	PHCY 836	SUBSTANCE USE DISORDERS	Elec	66.7% (n=26/39)
62	PY3	Frick, Amber	PHCY 837	PHARMACOGENETICS	Elec	41.2% (n=7/17)
63	PY3	Innocenti, Federico	PHCY 837	PHARMACOGENETICS	Elec	41.2% (n=7/17)
64	PY3	Wiltshire, Timothy	PHCY 837	PHARMACOGENETICS	Elec	41.2% (n=7/17)
65	PY3	Gilmer, Benjamin	PHCY 843	RURAL PHARMACY HEALTH 3	Elec	87.5% (n=7/8)
66	PY3	Kiser, Stephanie	PHCY 843	RURAL PHARMACY HEALTH 3	Elec	87.5% (n=7/8)
				INTEGRATED		
67	PY3	Harris, Suzanne	PHCY 732	PHARMACOTHERAPY II	Req	36.8% (n=57/155)
				INTEGRATED		
68	PY3	Marx, Ashley	PHCY 732	PHARMACOTHERAPY II	Req	36.8% (n=57/155)
				INTEGRATED		
69	PY3	Rodgers, Jo Ellen	PHCY 732	PHARMACOTHERAPY II	Req	36.8% (n=57/155)
				INTEGRATED		
70	PY3	Rodgers, Phil	PHCY 732	PHARMACOTHERAPY II	Req	36.8% (n=57/155)
	51/0		51101/ 700	INTEGRATED		25.20(/ 57/455)
71	PY3	Williams, Dennis	PHCY 732	PHARMACOTHERAPY II	Req	36.8% (n=57/155)
72	PY3	Woodall, Tasha	PHCY 732	INTEGRATED PHARMACOTHERAPY II	Req	36.8% (n=57/155)
73	PY3	Kiser, Stephanie	PHCY 737	LEADERSHIP AND PROF DEV II	Req	78.1% (n=121/155)
74	PY3	Lawson, Brian	PHCY 737	LEADERSHIP AND PROF DEV II	Req	78.1% (n=121/155) 78.1% (n=121/155)
	PY3	,	†		•	, , ,
75		Marciniak, Macary	PHCY 737	LEADERSHIP AND PROF DEVIL	Req	78.1% (n=121/155)
76	PY3	Steeb, David	PHCY 737	LEADERSHIP AND PROF DEV II	Req	78.1% (n=121/155)
77	PY3	Zeeman, Jackie	PHCY 737	LEADERSHIP AND PROF DEV II	Req	78.1% (n=121/155)

^{*}Course Directors identify instructors to be evaluated. There is no minimum number of contact hours required to be evaluated.

[†]If an instructor was evaluated in more than one course in a degree program, s/he is only counted once per course type.

^{*}If an instructor met "warrants further review" criteria more than once in a degree program, s/he is only counted once per course type.

If an instructor met "worthy of recognition" criteria more than once in a degree program, s/he is only counted once per course type.

[§]Academic description identifies PharmD year and MS program type ("Res" for residential and "Olo" for online only).

Type "Req" indicates a required course and "Elec" indicates an elective course.

PhD PROGRAM

Fall 2021 Courses								
COURSES	Courses Evaluated	Warrant Fur	ther Review	Worthy of I	Recognition			
COURSES	#	# %		#	%			
PhD Program	PhD Program 15 0 0.00%		0.00%	4	26.67%			
Required	15	0	0.00%	4	26.67%			
Elective	0	0	0.00%	0	0.00%			

	Fall 2021 PhD Program - Courses: Warrant Further Review							
Nº	Nº Course № Title Type Course Director Response Rate							
	No PhD program courses met criteria of warranting further review.							

	Fall 2021 PhD Program - Courses: Worthy of Recognition								
Nº	P Course № Title Type Course Director Response								
1	DPET 833	EXP DESIGN CLINICAL RES	Req	Lee, Craig	83.3% (n=5/6)				
2	DPMP 864	ADVAN DRUG DEL	Req	Huang, Leaf	100.0% (n=8/8)				
3	DPOP 803	SOC/BEHAVIORAL PHAR	Req	Carpenter, Delesha	100.0% (n=7/7)				
4	DPOP 872	PROPOSAL WRITING DPOP	Req	Sleath, Betsy	100.0% (n=6/6)				

Fall 2021 Instructors								
INSTRUCTORS	Instructors Evaluated*,†	Warrant Fu	rther Review [‡]	Worthy of R	ecognition [¶]			
INSTRUCTORS	#	# %		#	%			
PhD Program	42	0	0 0.00%		69.05%			
Required	42	0	0.00%	29	69.05%			
Elective	0	0	0.00%	0	0.00%			
Both (Req + Elec)	oth (Req + Elec) 0 0 0.00%				0.00%			

^{*}Course Directors identify instructors to be evaluated. There is no minimum number of contact hours required to be evaluated.

[†]If an instructor was evaluated in more than one course in a degree program, s/he is only counted once per course type.

^{*}If an instructor met "warrants further review" criteria more than once in a degree program, s/he is only counted once per course type.

[¶]If an instructor met "worthy of recognition" criteria more than once in a degree program, s/he is only counted once per course type.

⁵Academic description identifies PharmD year and MS program type ("Res" for residential and "Olo" for online only).

Type "Req" indicates a required course and "Elec" indicates an elective course.



	Fall 2021 PhD Program - Instructors: Warrant Further Review							
Nº	Nº Instructor Course Nº Title Type Response Rate							
	No PhD program instructors met criteria of warranting further review.							

	Fa	ll 2021 PhD P	Program - Instructors: Worthy of Recognition	n	
Nº	Instructor	Course Nº	Title	Type	Response Rate
1	Aube, Jeffrey	CBMC 807	ORGANIC AND MEDC CHEM	Req	92.3% (n=12/13)
2	Frye, Stephen	CBMC 807	ORGANIC AND MEDC CHEM	Req	92.3% (n=12/13)
3	Zhang, Qisheng	CBMC 807	ORGANIC AND MEDC CHEM	Req	92.3% (n=12/13)
4	Crona, Daniel	DPET 833	EXP DESIGN CLINICAL RES	Req	83.3% (n=5/6)
5	Gonzalez, Daniel	DPET 833	EXP DESIGN CLINICAL RES	Req	83.3% (n=5/6)
6	Lee, Craig	DPET 833	EXP DESIGN CLINICAL RES	Req	83.3% (n=5/6)
7	Brouwer, Kim	DPET 853	PK CONCEPTS & APPLICATIONS	Req	73.3% (n=11/15)
8	Dumond, Julie	DPET 853	PK CONCEPTS & APPLICATIONS	Req	73.3% (n=11/15)
9	Hanafin, Patrick	DPET 853	PK CONCEPTS & APPLICATIONS	Req	73.3% (n=11/15)
10	Cao, Yanguang	DPET 854	PHARMACODYNAMIC CONCEPT & APPL	Req	72.7% (n=8/11)
11	Rao, Gauri	DPET 854	PHARMACODYNAMIC CONCEPT & APPL	Req	72.7% (n=8/11)
12	Weiner, Daniel	DPET 854	PHARMACODYNAMIC CONCEPT & APPL	Req	72.7% (n=8/11)
13	Ainslie, Kristy	DPMP 864	ADVAN DRUG DEL	Req	100.0% (n=8/8)
14	Dayton, Paul	DPMP 864	ADVAN DRUG DEL	Req	100.0% (n=8/8)
15	Hingtgen, Shawn	DPMP 864	ADVAN DRUG DEL	Req	100.0% (n=8/8)
16	Huang, Leaf	DPMP 864	ADVAN DRUG DEL	Req	100.0% (n=8/8)
17	Lai, Samuel	DPMP 864	ADVAN DRUG DEL	Req	100.0% (n=8/8)
18	Vargason, Ava	DPMP 864	ADVAN DRUG DEL	Req	100.0% (n=8/8)
19	Carpenter, Delesha	DPOP 803	SOC/BEHAVIORAL PHAR	Req	100.0% (n=7/7)
20	Elston Lafata, Jennifer	DPOP 803	SOC/BEHAVIORAL PHAR	Req	100.0% (n=7/7)
21	Thomas, Kathleen	DPOP 803	SOC/BEHAVIORAL PHAR	Req	100.0% (n=7/7)
22	Thorpe, Carolyn	DPOP 803	SOC/BEHAVIORAL PHAR	Req	100.0% (n=7/7)
23	Thorpe, Joshua	DPOP 803	SOC/BEHAVIORAL PHAR	Req	100.0% (n=7/7)
24	Fang, Gang	DPOP 870	PHARMACEUTICAL OUTCOMES	Req	100.0% (n=2/2)
25	Carpenter, Delesha	DPOP 872	PROPOSAL WRITING DPOP	Req	100.0% (n=6/6)
26	Kashuba, Angela	DPOP 872	PROPOSAL WRITING DPOP	Req	100.0% (n=6/6)
27	Kinlaw, Alan	DPOP 872	PROPOSAL WRITING DPOP	Req	100.0% (n=6/6)
28	Lee, Craig	DPOP 872	PROPOSAL WRITING DPOP	Req	100.0% (n=6/6)
29	Sleath, Betsy	DPOP 872	PROPOSAL WRITING DPOP	Req	100.0% (n=6/6)
30	Thomas, Kathleen	DPOP 872	PROPOSAL WRITING DPOP	Req	100.0% (n=6/6)
31	Jarstfer, Michael	PHRS 801	CROSS-DISCIPLINARY TRAINING	Req	61.1% (n=11/18)
32	Seyerle, Amanda	PHRS 899	DIVISION SEMINAR	Req	100.0% (n=4/4)

^{*}Course Directors identify instructors to be evaluated. There is no minimum number of contact hours required to be evaluated.

[†]If an instructor was evaluated in more than one course in a degree program, s/he is only counted once per course type.

^{*}If an instructor met "warrants further review" criteria more than once in a degree program, s/he is only counted once per course type.

If an instructor met "worthy of recognition" criteria more than once in a degree program, s/he is only counted once per course type.

⁵Academic description identifies PharmD year and MS program type ("Res" for residential and "Olo" for online only).

^IType "Req" indicates a required course and "Elec" indicates an elective course.

MS PROGRAM

Fall 2021 Courses								
COURSES	Courses Evaluated	Warrant Fur	Recognition					
COURSES	#	# %		#	%			
MS Program	8	0	0 0.00%		75.00%			
Required	8	0	0.00%	6	75.00%			
Elective	0	0	0.00%					

	Fall 2021 MS Program - Courses: Warrant Further Review									
Nº	Nº Aca Descr [§] Course Nº Title Type Course Director Response Rate									
	No MS program courses met criteria of warranting further review.									

	Fall 2021 MS Program - Courses: Worthy of Recognition								
Nº	Aca Descr§	Course Nº	Title		Course Director	Response Rate			
1	Online	PACE 815	EVALUATION RESEARCH	Req	Morbitzer, Kathryn	85.7% (n=6/7)			
2	Online	PACE 833	OVERVIEW OF HEALTH SYSTEMS	Req	Savage, Scott and Fortier, Christopher	83.3% (n=5/6)			
3	Online	PHRS 899	DIVISION SEMINAR	Req	Vest, Tyler	95.2% (n=20/21)			
4	Res	PACE 833	OVERVIEW OF HEALTH SYSTEMS	Req	Savage, Scott and Fortier, Christopher	100.0% (n=14/14)			
5	Res	PACE 860	ADV HOSP PHARM OPS	Req	Eckel, Stephen	71.4% (n=10/14)			
6	Res	PHRS 899	DIVISION SEMINAR	Req	Vest, Tyler	60.7% (n=17/28)			

Fall 2021 Instructors									
INSTRUCTORS	<i>Instructors</i> Evaluated*,†	Warrant Fur	ther Review [‡]	Worthy of R	lecognition [¶]				
INSTRUCTORS	#	#	%	#	%				
MS Program	10	0	0 0.00%		60.00%				
Required	10	0	0.00%	6	60.00%				
Elective	0	0	0.00%	0	0.00%				
Both (Req + Elec)	0	0	0.00%	0	0.00%				

^{*}Course Directors identify instructors to be evaluated. There is no minimum number of contact hours required to be evaluated.


[†]If an instructor was evaluated in more than one course in a degree program, s/he is only counted once per course type.

^{*}If an instructor met "warrants further review" criteria more than once in a degree program, s/he is only counted once per course type.

If an instructor met "worthy of recognition" criteria more than once in a degree program, s/he is only counted once per course type.

[§]Academic description identifies PharmD year and MS program type ("Res" for residential and "Olo" for online only).

Type "Req" indicates a required course and "Elec" indicates an elective course.



	Fall 2021 MS Program - Instructors: Warrant Further Review								
Nº	Nº Aca Descr [§] Instructor Course № Title Type Response Rate								
	No MS program courses met criteria of warranting further review.								

	Fall 2021 MS Program - Instructors: Worthy of Recognition								
Nº	Aca Descr§	Instructor	Course Nº	Title	Type	Response Rate			
1	Online	Morbitzer, Kathryn	PACE 815	EVALUATION RESEARCH	Req	85.7% (n=6/7)			
2	Online	Fortier, Christopher	PACE 833	OVERVIEW OF HEALTH SYSTEMS	Req	83.3% (n=5/6)			
3	Online	Moss, Adam	PACE 833	OVERVIEW OF HEALTH SYSTEMS	Req	83.3% (n=5/6)			
4	Online	Savage, Scott	PACE 833	OVERVIEW OF HEALTH SYSTEMS	Req	83.3% (n=5/6)			
5	Online	Eckel, Stephen	PACE 860	ADV HOSP PHARM OPS	Req	100.0% (n=11/11)			
6	Online	Vest, Tyler	PHRS 899	DIVISION SEMINAR	Req	95.2% (n=20/21)			
7	Res	Fortier, Christopher	PACE 833	OVERVIEW OF HEALTH SYSTEMS	Req	100.0% (n=14/14)			
8	Res	Moss, Adam	PACE 833	OVERVIEW OF HEALTH SYSTEMS	Req	100.0% (n=14/14)			
9	Res	Savage, Scott	PACE 833	OVERVIEW OF HEALTH SYSTEMS	Req	100.0% (n=14/14)			
10	Res	Eckel, Stephen	PACE 860	ADV HOSP PHARM OPS	Req	71.4% (n=10/14)			
11	Res	Vest, Tyler	PHRS 899	DIVISION SEMINAR	Req	60.7% (n=17/28)			

^{*}Course Directors identify instructors to be evaluated. There is no minimum number of contact hours required to be evaluated.

[†]If an instructor was evaluated in more than one course in a degree program, s/he is only counted once per course type.

^{*}If an instructor met "warrants further review" criteria more than once in a degree program, s/he is only counted once per course type.

If an instructor met "worthy of recognition" criteria more than once in a degree program, s/he is only counted once per course type.

[§]Academic description identifies PharmD year and MS program type ("Res" for residential and "Olo" for online only).

[∥]Type "Req" indicates a required course and "Elec" indicates an elective course.



Spring 2022 Student Evaluation of Course and Instructor Effectiveness Summary Report

Spring 2022 COVID-19:

The UNC Eshelman School of Pharmacy transitioned to remote learning for all courses and reduced operations per University guidelines in mid-March 2020 in response to the COVID-19 global health pandemic. This transition impacted instructional practices and the student learning experience beginning the Spring 2020 semester.

This transition in the teaching and learning environment should be considered when reviewing the following results. Student feedback on courses and instructors is one of multiple data sources in review of faculty instructors and curricular quality improvement efforts.

PREFACE

The School's Policy and Procedures on Student Evaluation of Course and Instructor Effectiveness states that the Office of Organizational Effectiveness, Planning, and Assessment (OE), using established criteria, will review all student course evaluation results to determine whether any courses or instructors warrant further review or are worthy of recognition (Appendix A).

This report presents a summary of the Spring 2022 student course evaluation results that met the School's established review criteria. The following tables specify the number of courses and instructors evaluated, the number and percentage of courses and instructors warranting further review; and the number and percentage of courses and instructors worthy of recognition.

It is important to keep in mind that student course evaluations represent one component of an overall course and instructor assessment process. The results do not reflect peer evaluation of instructor teaching effectiveness or a comprehensive, systematic review of a course.

^{*}Course Directors identify instructors to be evaluated. There is no minimum number of contact hours required to be evaluated.

[†]If an instructor was evaluated in more than one course in a degree program, s/he is only counted once per course type.

^{*}If an instructor met "warrants further review" criteria more than once in a degree program, s/he is only counted once per course type.

[¶]If an instructor met "worthy of recognition" criteria more than once in a degree program, s/he is only counted once per course type.

[§]Academic description identifies PharmD year and MS program type ("Res" for residential and "Olo" for online only).

[&]quot;Type "Req" indicates a required course and "Elec" indicates an elective course.

OVERVIEW

Spring 2022 Overall Response Rates					
School 38.4%					
PharmD Program	36.5%				
PhD Program	58.5%				
MS Program	49.6%				

	Spring 2022 Courses							
COURSES	Courses Evaluated	Warrant Fur	ther Review	Worthy of Recognition				
33371323	#	#	%	#	%			
PharmD Program	37	0	0.0%	14	37.8%			
Required	15	0	0.0%	1	6.7%			
Elective	22	0	0.0%	13	59.1%			
PhD Program	15	0	0.0%	2	13.3%			
Required	14	0	0.0%	1	7.1%			
Elective	1	0	0.0%	1	100.0%			
MS Program	9	0	0.0%	1	11.1%			
Required	8	0	0.0%	1	12.5%			
Elective	1	0	0.0%	0	0.0%			

	Spring 2022 Instructors								
INSTRUCTORS	Instructors Evaluated*,†	Warrant Fur	ther Review [‡]	Worthy of Recognition [¶]					
momocrons	#	#	%	#	%				
PharmD Program	94	0	0.0%	68	72.3%				
Required	51	0	0.0%	34	66.7%				
Elective	60	0	0.0%	45	75.0%				
Both (Req + Elec)	17	0	0.0%	11	64.7%				
PhD Program	39	0	0.0%	10	25.6%				
Required	38	0	0.0%	9	23.7%				
Elective	1	0	0.0%	1	100.0%				
Both (Req + Elec)	0	0	0.0%	0	0.0%				
MS Program	10	0	0.0%	3	30.0%				
Required	8	0	0.0%	3	37.5%				
Elective	2	0	0.0%	0	0.0%				
Both (Req + Elec)	0	0	0.0%	0	0.0%				

^{*}Course Directors identify instructors to be evaluated. There is no minimum number of contact hours required to be evaluated.

[†]If an instructor was evaluated in more than one course in a degree program, s/he is only counted once per course type.

^{*}If an instructor met "warrants further review" criteria more than once in a degree program, s/he is only counted once per course type.

If an instructor met "worthy of recognition" criteria more than once in a degree program, s/he is only counted once per course type.

[§]Academic description identifies PharmD year and MS program type ("Res" for residential and "Olo" for online only).

[&]quot;Type "Req" indicates a required course and "Elec" indicates an elective course.

PharmD PROGRAM

Spring 2022 Courses							
COLIBERS	Courses Evaluated	Warrant Further Review		Courses Evaluated Warrant Further Review Worthy of Recogn		Recognition	
COURSES	#	# %		#	%		
PharmD Program	37	0	0.0%	14	37.8%		
Required	15	0	0.0%	1	6.7%		
Elective	22	0	0.0%	13	59.1%		

	Spring 2022 PharmD Program - Courses: Warrant Further Review									
Nº	N_{Ω} Aca Course Descr § N_{Ω} Title Type Course Director Response Rate									
	No PharmD program courses met criteria of warranting further review.									

		Sp	oring 2022 PharmD Program - Cour	ses: Wo	rthy of Recognition	
Nº	Aca Descr§	Course Nº	Title	Type	Course Director	Response Rate
1	PY1	PHCY 511	FOUND PHARMACOKINETICS	Req	Persky, Adam	29.0% (n=42/145)
2	PY2	PHCY 801	RADIOPHARMACY 1	Elec	Smith, Eric	63.6% (n=7/11)
3	PY2	PHCY 804	TRAVEL MEDICINE CARE	Elec	Sauls, Amy, and Schimmelfing, John	96.3% (n=26/27)
4	PY2	PHCY 810	SCIENCE OF PHARM COMPOUNDING	Elec	Shrewsbury, Bob	62.5% (n=5/8)
5	PY2	PHCY 814	DISASTER PREPAREDNESS	Elec	Shepherd, Greene	40.0% (n=6/15)
6	PY2	PHCY 817	THE DRUG DEVELOPMENT PROCESS	Elec	Singleton, Scott, and Smith, Phil	50.0% (n=10/20)
7	PY2	PHCY 839	GLOBAL & RURAL HEALTH	Elec	Kiser, Stephanie	93.3% (n=14/15)
8	PY2	PHCY 842	RURAL PHARMACY HEALTH 2	Elec	Kiser, Stephanie	100.0% (n=4/4)
9	PY2	PHCY 852	AMBULATORY CARE SERVICES I	Elec	Scott, Mollie	100.0% (n=6/6)
10	PY3	PHCY 800	GERIATRIC PHAR PRAC	Elec	Woodall, Tasha	93.8% (n=15/16)
11	PY3	PHCY 823	INTERNAT CLINICAL CLASSROOM	Elec	Williams, Dennis	100.0% (n=4/4)
12	PY3	PHCY 833	ADV CARDIOVAS PHARM	Elec	Patterson, Herb	38.1% (n=8/21)
13	PY3	PHCY 844	RURAL PHARMACY HEALTH 4	Elec	Kiser, Stephanie, and Savage, Amanda	25.0% (n=2/8)
14	PY3	PHCY 846	PSYCH PHARMACOTHERAPY	Elec	Harris, Suzie	82.6% (n=19/23)

^{*}Course Directors identify instructors to be evaluated. There is no minimum number of contact hours required to be evaluated.

[†]If an instructor was evaluated in more than one course in a degree program, s/he is only counted once per course type.

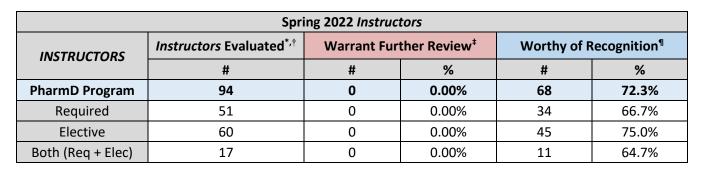
^{*}If an instructor met "warrants further review" criteria more than once in a degree program, s/he is only counted once per course type.

If an instructor met "worthy of recognition" criteria more than once in a degree program, s/he is only counted once per course type.

[§]Academic description identifies PharmD year and MS program type ("Res" for residential and "Olo" for online only).

Type "Req" indicates a required course and "Elec" indicates an elective course.





	Spring 2022 PharmD Program - Instructors: Warrant Further Review								
Nº	Nº Aca Descr [§] Instructor Course № Title Type Response Rate								
	No PharmD program instructors met criteria of warranting further review.								

		Spring 2022 F	PharmD Progi	ram - Instructors: Worthy of Reco	gnition	
Nº	Aca Descr§	Instructor	Course №	Title	Type	Response Rate
				FOUND CLINICAL		
1	PY1	Bouchard, Jeanette	PHCY 510	PHARMACOLOGY	Req	32.2% (n=46/143)
				FOUND CLINICAL		
2	PY1	Cipriani, Amber	PHCY 510	PHARMACOLOGY	Req	32.2% (n=46/143)
				FOUND CLINICAL		
3	PY1	Frick, Amber	PHCY 510	PHARMACOLOGY	Req	32.2% (n=46/143)
				FOUND CLINICAL		
4	PY1	Jackson, Klarissa	PHCY 510	PHARMACOLOGY	Req	32.2% (n=46/143)
				FOUND CLINICAL		
5	PY1	Rodgers, Jo Ellen	PHCY 510	PHARMACOLOGY	Req	32.2% (n=46/143)
				FOUND CLINICAL		
6	PY1	Rodgers, Phil	PHCY 510	PHARMACOLOGY	Req	32.2% (n=46/143)
				FOUND CLINICAL		
7	PY1	Shepherd, John	PHCY 510	PHARMACOLOGY	Req	32.2% (n=46/143)
				FOUND CLINICAL		
8	PY1	Sturpe, Deborah	PHCY 510	PHARMACOLOGY	Req	32.2% (n=46/143)
				FOUND CLINICAL		
9	PY1	Williams, Dennis	PHCY 510	PHARMACOLOGY	Req	32.2% (n=46/143)
10	PY1	Persky, Adam	PHCY 511	FOUND PHARMACOKINETICS	Req	29.0% (n=42/145)
11	PY1	Ainslie, Kristy	PHCY 514	PHARMACEUTICS II	Req	28.3% (n=41/145)
12	PY1	Fenton, Owen	PHCY 514	PHARMACEUTICS II	Req	28.3% (n=41/145)
13	PY1	Greene, Jessica	PHCY 514	PHARMACEUTICS II	Req	28.3% (n=41/145)
14	PY1	Hingtgen, Shawn	PHCY 514	PHARMACEUTICS II	Req	28.3% (n=41/145)
15	PY1	Anksorus, Heidi	PHCY 516	FOUND PATIENT CARE	Req	25.9% (n=37/143)
16	PY1	Fuller, Kathryn	PHCY 516	FOUND PATIENT CARE	Req	25.9% (n=37/143)

^{*}Course Directors identify instructors to be evaluated. There is no minimum number of contact hours required to be evaluated.

[†]If an instructor was evaluated in more than one course in a degree program, s/he is only counted once per course type.

^{*}If an instructor met "warrants further review" criteria more than once in a degree program, s/he is only counted once per course type.

If an instructor met "worthy of recognition" criteria more than once in a degree program, s/he is only counted once per course type.

[§]Academic description identifies PharmD year and MS program type ("Res" for residential and "Olo" for online only).

[&]quot;Type "Req" indicates a required course and "Elec" indicates an elective course.



		Spring 2022 F	PharmD Prog	ram - Instructors: Worthy of Reco	gnition	
Nº	Aca Descr§	Instructor	Course Nº	Title	Туре	Response Rate
				SELF-CARE & NONPRESCRIPT		
17	PY1	Marciniak, Macary	PHCY 519	MEDS	Req	28.0% (n=40/143)
				PHARMACOTHERAPY:		
18	PY1	Rodgers, Jo Ellen	PHCY 529	FOUNDATIONS	Req	28.0% (n=40/143)
				PHARMACOTHERAPY:		
19	PY1	Rodgers, Phil	PHCY 529	FOUNDATIONS	Req	28.0% (n=40/143)
				PHARMACOTHERAPY:		
20	PY1	Williams, Dennis	PHCY 529	FOUNDATIONS	Req	28.0% (n=40/143)
24	DV2	Ed al Crashas	DUICY 640	BUSINESS OF HEALTHCARE:		20 50/ / 40 /42 4
21	PY2	Eckel, Stephen	PHCY 619	PHARM	Req	39.5% (n=49/124)
22	PY2	Marbitzar Kathrun	DUCY 610	BUSINESS OF HEALTHCARE: PHARM	Dog	20 F0/ /n=40/124\
22	PYZ	Morbitzer, Kathryn	PHCY 619		Req	39.5% (n=49/124)
23	PY2	Ozawa, Sachiko	PHCY 619	BUSINESS OF HEALTHCARE: PHARM	Req	39.5% (n=49/124)
23	FIZ	Ozawa, Sacriiko	FIICI 013	PHARMACOTHERAPY:	Neq	33.3% (11–43/124)
24	PY2	Muluneh, Benyam	PHCY 631	INTEGRATED I	Req	39.5% (n=49/124)
25	PY2	Cox, Wendy	PHCY 636	LEADERSHIP AND PROF DEV I	Req	52.4% (n=65/124)
	PY2	,			· ·	
26		Jennings, Brittany	PHCY 636	LEADERSHIP AND PROF DEVI	Req	31.6% (n=18/57)
27	PY2	Kiser, Stephanie	PHCY 636	LEADERSHIP AND PROF DEV I	Req	52.4% (n=65/124)
28	PY2	Savage, Scott	PHCY 636	LEADERSHIP AND PROF DEV I	Req	52.4% (n=65/124)
29	PY2	Williams, Charlene	PHCY 636	LEADERSHIP AND PROF DEV I	Req	52.4% (n=65/124)
				RESEARCH & SCHOLAR IN		
30	PY2	Carlson, Rebecca	PHCY 624	PHARM I	Elec	37.1% (n=13/35)
24	D)//2	Idiala Ala	BUGY 63.4	RESEARCH & SCHOLAR IN	.	27.40/ (42/25)
31	PY2	Kinlaw, Alan	PHCY 624	PHARM I	Elec	37.1% (n=13/35)
32	PY2	Loo Craig	DUCY 624	RESEARCH & SCHOLAR IN PHARM I	Floo	27 10/ (n=12/2F)
32	PYZ	Lee, Craig McLaughlin,	PHCY 624	RESEARCH & SCHOLAR IN	Elec	37.1% (n=13/35)
33	PY2	Jacqueline	PHCY 624	PHARM I	Elec	37.1% (n=13/35)
33	112	Jacqueiiiie	11101 024	RESEARCH & SCHOLAR IN	LIEC	37.170 (11–13/33)
34	PY2	Morbitzer, Kathryn	PHCY 624	PHARM I	Elec	37.1% (n=13/35)
J .	112	iviorbitzer, Ratin yn	11101 021	RESEARCH & SCHOLAR IN	Lice	37.170 (11 13/33)
35	PY2	Sleath, Betsy	PHCY 624	PHARM I	Elec	37.1% (n=13/35)
36	PY2	Smith, H.	PHCY 801	RADIOPHARMACY 1	Elec	63.6% (n=7/11)
37	PY2	Sauls, Amy	PHCY 804	TRAVEL MEDICINE CARE	Elec	96.3% (n=26/27)
38	PY2	Schimmelfing, John	PHCY 804	TRAVEL MEDICINE CARE	Elec	96.3% (n=26/27)
30	112	Shrewsbury,	11101004	SCIENCE OF PHARM	LIEC	50.570 (II-20/27)
39	PY2	Robert	PHCY 810	COMPOUNDING	Elec	62.5% (n=5/8)
40	PY2	Shepherd, John	PHCY 814	DISASTER PREPAREDNESS	Elec	40.0% (n=6/15)
40	112	Justinera, John	11101014	DISASTENT INCLANCIONESS	LIEC	70.0/0 (11-0/13)

^{*}Course Directors identify instructors to be evaluated. There is no minimum number of contact hours required to be evaluated.

[†]If an instructor was evaluated in more than one course in a degree program, s/he is only counted once per course type.

^{*}If an instructor met "warrants further review" criteria more than once in a degree program, s/he is only counted once per course type.

If an instructor met "worthy of recognition" criteria more than once in a degree program, s/he is only counted once per course type.

[§]Academic description identifies PharmD year and MS program type ("Res" for residential and "Olo" for online only).

[∥]Type "Req" indicates a required course and "Elec" indicates an elective course.



		Spring 2022 F	harmD Prog	ram - Instructors: Worthy of Recog	nition	
Nº	Aca Descr [§]	Instructor	Course Nº	Title	Type	Response Rate
41	PY2	Hubal, Robert	PHCY 815	DATA SCIENCE IN PHARMACY	Elec	33.3% (n=9/27)
42	PY2	Tropsha, Alexander	PHCY 815	DATA SCIENCE IN PHARMACY	Elec	33.3% (n=9/27)
				THE DRUG DEVELOPMENT		
43	PY2	Singleton, Scott	PHCY 817	PROCESS	Elec	62.5% (n=5/8)
	51/6			THE DRUG DEVELOPMENT		
44	PY2	Smith, Philip	PHCY 817	PROCESS	Elec	41.7% (n=5/12)
45	PY2	Blum, Lauren	PHCY 839	GLOBAL & RURAL HEALTH	Elec	93.3% (n=14/15)
46	PY2	Kiser, Stephanie	PHCY 839	GLOBAL & RURAL HEALTH	Elec	93.3% (n=14/15)
47	PY2	Thach, Sarah	PHCY 839	GLOBAL & RURAL HEALTH	Elec	93.3% (n=14/15)
48	PY2	Bernstein, Rebecca	PHCY 842	RURAL PHARMACY HEALTH 2	Elec	100.0% (n=4/4)
49	PY2	Castelblanco, Frank	PHCY 842	RURAL PHARMACY HEALTH 2	Elec	100.0% (n=4/4)
50	PY2	Kiser, Stephanie	PHCY 842	RURAL PHARMACY HEALTH 2	Elec	100.0% (n=4/4)
51	PY2	Lefler, Lisa	PHCY 842	RURAL PHARMACY HEALTH 2	Elec	100.0% (n=4/4)
52	PY2	Jamieson, Kelly	PHCY 852	AMBULATORY CARE SERVICES I	Elec	100.0% (n=6/6)
53	PY2	Scott, Mollie	PHCY 852	AMBULATORY CARE SERVICES I	Elec	100.0% (n=6/6)
54	PY2	Wells, Casey	PHCY 852	AMBULATORY CARE SERVICES I	Elec	100.0% (n=6/6)
55	PY3	Koval, Pete	PHCY 718	PATIENT CARE EXPERIENCE II	Req	36.5% (n=57/156)
56	PY3	Rodgers, Phil	PHCY 718	PATIENT CARE EXPERIENCE II	Req	36.5% (n=57/156)
57	PY3	Scott, Mollie	PHCY 718	PATIENT CARE EXPERIENCE II	Req	36.5% (n=57/156)
58	PY3	Sleath, Betsy	PHCY 718	PATIENT CARE EXPERIENCE II	Req	36.5% (n=57/156)
59	PY3	White, Carla	PHCY 718	PATIENT CARE EXPERIENCE II	Req	36.5% (n=57/156)
60	PY3	Campbell, Jay	PHCY 722	PHARMACY LAW	Req	30.8% (n=48/156)
				INTEGRATED		
61	PY3	Harris, Suzanne	PHCY 733	PHARMACOTHERAPY III	Req	32.7% (n=51/156)
				INTEGRATED		
62	PY3	Marx, Ashley	PHCY 733	PHARMACOTHERAPY III	Req	32.7% (n=51/156)
62	DVO	Carrage Americals	DUCY 722	INTEGRATED	D = =:	22.70/ /- 54./456)
63	PY3	Savage, Amanda	PHCY 733	PHARMACOTHERAPY III INTEGRATED	Req	32.7% (n=51/156)
64	PY3	Williams, Dennis	PHCY 733	PHARMACOTHERAPY III	Req	32.7% (n=51/156)
65	PY3	Cipriani, Amber	PHCY 822	HEM/ONC	Req	16.7% (n=6/36)
66	PY3	Muluneh, Benyam	PHCY 822	HEM/ONC	Req	16.7% (n=6/36)
67	PY3	Dolan-Soto, Diane	PHCY 608I	MANAG DIABETES MELL	Elec	42.9% (n=9/21)
68	PY3	Larson, Claire	PHCY 608I	MANAG DIABETES MELL	Elec	42.9% (n=9/21)
69	PY3	Palmer, Carrie	PHCY 608I	MANAG DIABETES MELL	Elec	42.9% (n=9/21)
70	PY3	Rodgers, Phil	PHCY 608I	MANAG DIABETES MELL	Elec	42.9% (n=9/21)
	PY3					
71	P13	Smith-Ryan, Abbie	PHCY 608I	MANAG DIABETES MELL	Elec	42.9% (n=9/21)

^{*}Course Directors identify instructors to be evaluated. There is no minimum number of contact hours required to be evaluated.

[†]If an instructor was evaluated in more than one course in a degree program, s/he is only counted once per course type.

^{*}If an instructor met "warrants further review" criteria more than once in a degree program, s/he is only counted once per course type.

If an instructor met "worthy of recognition" criteria more than once in a degree program, s/he is only counted once per course type.

[§]Academic description identifies PharmD year and MS program type ("Res" for residential and "Olo" for online only).

[∥]Type "Req" indicates a required course and "Elec" indicates an elective course.

		Spring 2022 F	PharmD Prog	ram - Instructors: Worthy of Recog	nition	
Nº	Aca Descr§	Instructor	Course Nº	Title	Type	Response Rate
72	PY3	Williams, Charlene	PHCY 608I	MANAG DIABETES MELL	Elec	42.9% (n=9/21)
73	PY3	Woodall, Tasha	PHCY 800	GERIATRIC PHAR PRAC	Elec	93.8% (n=15/16)
74	PY3	Smith, H.	PHCY 803	RADIOPHARMACY 3	Elec	70.0% (n=7/10)
75	PY3	Sorah, Emily	PHCY 807	VET PHARMACY	Elec	25.0% (n=3/12)
76	PY3	Campbell-Bright, Stacy	PHCY 808	CRITICAL CARE	Elec	50.0% (n=31/62)
77	PY3	Murray, Brian	PHCY 808	CRITICAL CARE	Elec	50.0% (n=31/62)
78	PY3	Blum, Lauren	PHCY 823	INTERNAT CLINICAL CLASSROOM	Elec	100.0% (n=4/4)
79	PY3	Williams, Dennis	PHCY 823	INTERNAT CLINICAL CLASSROOM	Elec	100.0% (n=4/4)
80	PY3	Patterson, James	PHCY 833	ADV CARDIOVAS PHARM	Elec	38.1% (n=8/21)
81	PY3	Easter, Jon	PHCY 840	HEALTH POLICY AND MANAGED CARE	Elec	45.5% (n=5/11)
82	PY3	Urick, Ben	PHCY 840	HEALTH POLICY AND MANAGED CARE	Elec	45.5% (n=5/11)
83	PY3	Kaan, Deirdre	PHCY 844	RURAL PHARMACY HEALTH 4	Elec	25.0% (n=2/8)
84	PY3	Kiser, Stephanie	PHCY 844	RURAL PHARMACY HEALTH 4	Elec	25.0% (n=2/8)
85	PY3	Savage, Amanda	PHCY 844	RURAL PHARMACY HEALTH 4	Elec	25.0% (n=2/8)
86	PY3	Frick, Amber	PHCY 846	PSYCH PHARMACOTHERAPY	Elec	82.6% (n=19/23)
87	PY3	Harris, Suzanne	PHCY 846	PSYCH PHARMACOTHERAPY	Elec	82.6% (n=19/23)
88	PY3	Mitchell, Cameron	PHCY 846	PSYCH PHARMACOTHERAPY	Elec	82.6% (n=19/23)
89	PY3	Sutton, Caroline	PHCY 846	PSYCH PHARMACOTHERAPY	Elec	82.6% (n=19/23)
90	PY3	Tillman, Frank	PHCY 846	PSYCH PHARMACOTHERAPY	Elec	82.6% (n=19/23)

^{*}Course Directors identify instructors to be evaluated. There is no minimum number of contact hours required to be evaluated.

[†]If an instructor was evaluated in more than one course in a degree program, s/he is only counted once per course type.

^{*}If an instructor met "warrants further review" criteria more than once in a degree program, s/he is only counted once per course type.

[¶]If an instructor met "worthy of recognition" criteria more than once in a degree program, s/he is only counted once per course type.

[§]Academic description identifies PharmD year and MS program type ("Res" for residential and "Olo" for online only).

[∥]Type "Req" indicates a required course and "Elec" indicates an elective course.

PhD PROGRAM

Spring 2022 Courses							
COLIBERS	Courses Evaluated	Warrant Further Review		Worthy of Recognition			
COURSES	COURSES # #			#	%		
PhD Program	15	0	0.0%	2	13.3%		
Required	14	0 0.0%		1	7.1%		
Elective	1	0	0.0%	1	100.0%		

	Spring 2022 PhD Program - Courses: Warrant Further Review							
Nº	Nº Course № Title Type Course Director Response Rate							
	No PhD program courses met criteria of warranting further review.							

	Spring 2022 PhD Program - Courses: Worthy of Recognition								
Nº	Nº Course № Title Type Course Director Response Rate								
1	DPET 831	QUANTITATIVE METHODS	Req	Loop, Matthew	100.0% (n=5/5)				
2	PHRS 815	IMPLEMENTATION SCIENCE	Elec	Roberts, Megan	100.0% (n=12/12)				

Spring 2022 Instructors							
INSTRUCTORS	<i>Instructors</i> Evaluated*,†	Warrant Further Review [‡]		rant Further Review [‡] Worthy of Recognition			
INSTRUCTORS	#	#	%	#	%		
PhD Program	39	0	0 0.0%		25.6%		
Required	38	0	0.0%	9	23.7%		
Elective	1	0 0.0%		1	100.0%		
Both (Req + Elec)	0	0	0.0%	0	0.0%		

^{*}Course Directors identify instructors to be evaluated. There is no minimum number of contact hours required to be evaluated.

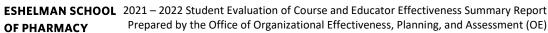
[†]If an instructor was evaluated in more than one course in a degree program, s/he is only counted once per course type.

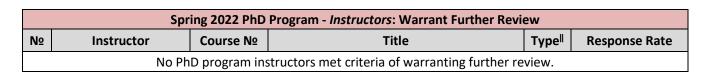
^{*}If an instructor met "warrants further review" criteria more than once in a degree program, s/he is only counted once per course type.

If an instructor met "worthy of recognition" criteria more than once in a degree program, s/he is only counted once per course type.

[§]Academic description identifies PharmD year and MS program type ("Res" for residential and "Olo" for online only).

Type "Req" indicates a required course and "Elec" indicates an elective course.





	Spring 2022 PhD Program - Instructors: Worthy of Recognition								
Nº	Instructor	Course Nº	Title	Type	Response Rate				
1	Loop, Matthew	DPET 831	QUANTITATIVE METHODS	Req	100.0% (n=5/5)				
2	Bulsara, Pallav	DPMP 863	ADVANCED PHARMACEUTICS II	Req	100.0% (n=4/4)				
3	Hird, Geoffrey	DPMP 863	ADVANCED PHARMACEUTICS II	Req	100.0% (n=4/4)				
4	Kabanov, Alexander	DPMP 863	ADVANCED PHARMACEUTICS II	Req	100.0% (n=4/4)				
5	Mar, Doug	DPMP 863	ADVANCED PHARMACEUTICS II	Req	100.0% (n=4/4)				
6	Nguyen, Juliane	DPMP 863	ADVANCED PHARMACEUTICS II	Req	100.0% (n=4/4)				
7	Sokolsky, Marina	DPMP 863	ADVANCED PHARMACEUTICS II	Req	100.0% (n=4/4)				
8	Heinzen, Erin	PHRS 899	DIVISION SEMINAR	Req	68.8% (n=11/16)				
9	Seyerle, Amanda	PHRS 899	DIVISION SEMINAR	Req	100.0% (n=2/2)				
10	Roberts, Megan	PHRS 815	IMPLEMENTATION SCIENCE	Elec	100.0% (n=12/12)				

^{*}Course Directors identify instructors to be evaluated. There is no minimum number of contact hours required to be evaluated.

[†]If an instructor was evaluated in more than one course in a degree program, s/he is only counted once per course type.

^{*}If an instructor met "warrants further review" criteria more than once in a degree program, s/he is only counted once per course type.

If an instructor met "worthy of recognition" criteria more than once in a degree program, s/he is only counted once per course type.

[§]Academic description identifies PharmD year and MS program type ("Res" for residential and "Olo" for online only).

[∥]Type "Req" indicates a required course and "Elec" indicates an elective course.

MS PROGRAM

Spring 2022 Courses							
COLIBSES	Courses Evaluated	Warrant Further Review		Worthy of Recognition			
COURSES	#	# %		#	%		
MS Program	am 9 0 0.0%		1	11.1%			
Required	8	0	0.0%	1	12.5%		
Elective	1	0	0.0%	0	0.0%		

	Spring 2022 MS Program - Courses: Warrant Further Review								
Nº	Nº Aca Descr [§] Course № Title Type Course Director Response Rate								
	No MS program courses met criteria of warranting further review.								

	Spring 2022 MS Program - Courses: Worthy of Recognition							
Nº	Nº Aca Descr⁵ Course № Title Type Course Director Response Rate							
1	Online	PACE 832	FINANCIAL MANAGEMENT	Req	Bush, Paul, and Morbitzer, Kathryn	90.0% (n=9/10)		

Spring 2022 Instructors							
INSTRUCTORS	<i>Instructors</i> Evaluated*,†	Warrant Further Review [‡]		Worthy of Recognition [¶]			
MSTROCTORS	#	# %		#	%		
MS Program	10	0	0 0.00%		30.00%		
Required	8	0	0.00%	3	37.50%		
Elective	2	0	0.00%	0	0.00%		
Both (Req + Elec)	0	0	0.00%	0	0.00%		

^{*}Course Directors identify instructors to be evaluated. There is no minimum number of contact hours required to be evaluated.

[†]If an instructor was evaluated in more than one course in a degree program, s/he is only counted once per course type.

^{*}If an instructor met "warrants further review" criteria more than once in a degree program, s/he is only counted once per course type.

If an instructor met "worthy of recognition" criteria more than once in a degree program, s/he is only counted once per course type.

[§]Academic description identifies PharmD year and MS program type ("Res" for residential and "Olo" for online only).

[&]quot;Type "Req" indicates a required course and "Elec" indicates an elective course.

ESHELMAN SCHOOL 2021 – 2022 Student Evaluation of Course and Educator Effectiveness Summary Report Prepared by the Office of Organizational Effectiveness, Planning, and Assessment (OE)

	Spring 2022 MS Program - Instructors: Warrant Further Review							
Nº	Nº Aca Descr [§] Instructor Course № Title Type Response Rate							
	No MS program courses met criteria of warranting further review.							

	Spring 2022 MS Program - Instructors: Worthy of Recognition								
Nº	Aca Descr [§] Instructor Course № Title Type Response Rate								
1	Online	Bush, Paul	PACE 832	FINANCIAL MANAGEMENT	Req	90.0% (n=9/10)			
2	Online	Rhea, Gene	PACE 832	FINANCIAL MANAGEMENT	Req	90.0% (n=9/10)			
3	Online	Vest, Tyler	PHRS 899	DIVISION SEMINAR	Req	84.2% (n=16/19)			

^{*}Course Directors identify instructors to be evaluated. There is no minimum number of contact hours required to be evaluated.

[†]If an instructor was evaluated in more than one course in a degree program, s/he is only counted once per course type.

^{*}If an instructor met "warrants further review" criteria more than once in a degree program, s/he is only counted once per course type.

If an instructor met "worthy of recognition" criteria more than once in a degree program, s/he is only counted once per course type.

[§]Academic description identifies PharmD year and MS program type ("Res" for residential and "Olo" for online only).

[∥]Type "Req" indicates a required course and "Elec" indicates an elective course.



Summer 2022 Student Evaluation of Course and Instructor Effectiveness Summary Report

Summer 2022 COVID-19:

The UNC Eshelman School of Pharmacy transitioned to remote learning for all courses and reduced operations per University guidelines in mid-March 2020 in response to the COVID-19 global health pandemic. This transition impacted instructional practices and the student learning experience beginning the Spring 2020 semester.

This transition in the teaching and learning environment should be considered when reviewing the following results. Student feedback on courses and instructors is one of multiple data sources in review of faculty instructors and curricular quality improvement efforts.

PREFACE

The School's Policy and Procedures on Student Evaluation of Course and Instructor Effectiveness states that the Office of Organizational Effectiveness, Planning, and Assessment (OE), using established criteria, will review all student course evaluation results to determine whether any courses or instructors warrant further review or are worthy of recognition (Appendix A).

This report presents a summary of the Summer 2022 student course evaluation results that met the School's established review criteria. The following tables specify the number of courses and instructors evaluated, the number and percentage of courses and instructors warranting further review; and the number and percentage of courses and instructors worthy of recognition.

It is important to keep in mind that student course evaluations represent one component of an overall course and instructor assessment process. The results do not reflect peer evaluation of instructor teaching effectiveness or a comprehensive, systematic review of a course.

^{*}Course Directors identify instructors to be evaluated. There is no minimum number of contact hours required to be evaluated.

[†]If an instructor was evaluated in more than one course in a degree program, s/he is only counted once per course type.

^{*}If an instructor met "warrants further review" criteria more than once in a degree program, s/he is only counted once per course type.

[¶]If an instructor met "worthy of recognition" criteria more than once in a degree program, s/he is only counted once per course type.

[§]Academic description identifies PharmD year and MS program type ("Res" for residential and "Olo" for online only).

[&]quot;Type "Req" indicates a required course and "Elec" indicates an elective course.

OVERVIEW

Summer 2022 Overall Response Rates				
School 50.0%				
PharmD Program	50.0%			
PhD Program	n/a			
MS Program	n/a			

Summer 2022 Courses						
COURSES	Courses Evaluated	Warrant Fur	ther Review	Worthy of Recognition		
33371323	#	#	%	#	%	
PharmD Program	1	0	0.0%	0	0.0%	
Required	0	0	0.0%	0	0.0%	
Elective	1	0	0.0%	0	0.0%	
PhD Program	0	0	0.0%	0	0.0%	
Required	0	0	0.0%	0	0.0%	
Elective	0	0	0.0%	0	0.0%	
MS Program	0	0	0.0%	0	0.0%	
Required	0	0	0.0%	0	0.0%	
Elective	0	0	0.0%	0	0.0%	

Summer 2022 Instructors							
INSTRUCTORS	Instructors Evaluated*,†	Warrant Fur	ther Review [‡]	Worthy of Recognition [¶]			
momocrons	#	#	%	#	%		
PharmD Program	7	0	0.0%	7	100.0%		
Required	0	0	0.0%	0	0.0%		
Elective	7	0	0.0%	7	100.0%		
Both (Req + Elec)	0	0	0.0%	0	0.0%		
PhD Program	0	0	0.0%	0	0.0%		
Required	0	0	0.0%	0	0.0%		
Elective	0	0	0.0%	0	0.0%		
Both (Req + Elec)	0	0	0.0%	0	0.0%		
MS Program	0	0	0.0%	0	0.0%		
Required	0	0	0.0%	0	0.0%		
Elective	0	0	0.0%	0	0.0%		
Both (Req + Elec)	0	0	0.0%	0	0.0%		

^{*}Course Directors identify instructors to be evaluated. There is no minimum number of contact hours required to be evaluated.

[†]If an instructor was evaluated in more than one course in a degree program, s/he is only counted once per course type.

^{*}If an instructor met "warrants further review" criteria more than once in a degree program, s/he is only counted once per course type.

If an instructor met "worthy of recognition" criteria more than once in a degree program, s/he is only counted once per course type.

[§]Academic description identifies PharmD year and MS program type ("Res" for residential and "Olo" for online only).

[&]quot;Type "Req" indicates a required course and "Elec" indicates an elective course.

PharmD PROGRAM

Summer 2022 Courses							
COURCES	Courses Evaluated	Warrant Further Review Worthy of Recognit					
COURSES	#	#	%	#	%		
PharmD Program	1	0 0.0%		0	0.0%		
Required	0	0	0.0%	0	0.0%		
Elective	1	0	0.0%	0	0.0%		

	Summer 2022 PharmD Program - Courses: Warrant Further Review							
Nº	Nº Aca Descr⁵ Course Nº Title Type Type Course Director Response Rate							
	No PharmD program courses met criteria of warranting further review.							

	Summer 2022 PharmD Program - Courses: Worthy of Recognition							
Nº	N_{\square} Aca Course Descr § N_{\square} Title Type $^{\parallel}$ Course Director Response Rate							
	No PharmD program courses met criteria of worthy of recognition.							

^{*}Course Directors identify instructors to be evaluated. There is no minimum number of contact hours required to be evaluated.

[†]If an instructor was evaluated in more than one course in a degree program, s/he is only counted once per course type.

^{*}If an instructor met "warrants further review" criteria more than once in a degree program, s/he is only counted once per course type.

If an instructor met "worthy of recognition" criteria more than once in a degree program, s/he is only counted once per course type.

[§]Academic description identifies PharmD year and MS program type ("Res" for residential and "Olo" for online only).

[&]quot;Type "Req" indicates a required course and "Elec" indicates an elective course.



Summer 2022 Instructors							
INSTRUCTORS	<i>Instructors</i> Evaluated*,†	Warrant Fur	ther Review [‡]	Worthy of F	Recognition [¶]		
MSTROCTORS	#	#	%	#	%		
PharmD Program	7	0	0.00%	7	100.0%		
Required	0	0	0.00%	0	0.0%		
Elective	7	0	0.00%	7	100.0%		
Both (Req + Elec)	0	0	0.00%	0	0.0%		

	Summer 2022 PharmD Program - Instructors: Warrant Further Review							
Nº	Aca Descr§	Instructor	Course Nº	Title	Type	Response Rate		
	No PharmD program instructors met criteria of warranting further review.							

	Summer 2022 PharmD Program - Instructors: Worthy of Recognition								
Nº	Aca Descr§	Instructor	Course Nº	Title	Type	Response Rate			
1	PY3	Ainslie, Kristy	PHCY 850	PHARMACY INTERNSHIP	Elec	50.0% (n=3/6)			
2	PY3	Brown, Patrick	PHCY 850	PHARMACY INTERNSHIP	Elec	50.0% (n=3/6)			
3	PY3	Corbett, Amanda	PHCY 850	PHARMACY INTERNSHIP	Elec	50.0% (n=3/6)			
4	PY3	Koval, Pete	PHCY 850	PHARMACY INTERNSHIP	Elec	50.0% (n=3/6)			
5	PY3	Masterson, Jordan	PHCY 850	PHARMACY INTERNSHIP	Elec	50.0% (n=3/6)			
6	PY3	Scott, Mollie	PHCY 850	PHARMACY INTERNSHIP	Elec	50.0% (n=3/6)			
7	PY3	Zeeman, Jackie	PHCY 850	PHARMACY INTERNSHIP	Elec	50.0% (n=3/6)			

^{*}Course Directors identify instructors to be evaluated. There is no minimum number of contact hours required to be evaluated.

[†]If an instructor was evaluated in more than one course in a degree program, s/he is only counted once per course type.

^{*}If an instructor met "warrants further review" criteria more than once in a degree program, s/he is only counted once per course type.

If an instructor met "worthy of recognition" criteria more than once in a degree program, s/he is only counted once per course type.

[§]Academic description identifies PharmD year and MS program type ("Res" for residential and "Olo" for online only).

[∥]Type "Req" indicates a required course and "Elec" indicates an elective course.



APPENDIX A: STUDENT COURSE EVALUATION REVIEW CRITERIA (REVISED 01/2015)

The Office of Organizational Effectiveness, Planning, and Assessment (OE) reviews all professional and graduate course evaluation results (including electives) using the below criteria:

Courses

- A. Warranting Further Review
 - 1. Median rating of <3 on 3 or more questions; OR,
 - 2. Median rating of <3 for "overall rating of course" question
- B. Worthy of Recognition
 - 1. Median rating \geq 4.5 on 4 or more questions; AND,
 - 2. Median rating > 4.5 for "overall rating of course" question

Instructors

- C. Warranting Further Review
 - 1. Median rating of <3 for "Overall, the instructor was an effective teacher." question
- D. Worthy of Recognition
 - 1. Median rating ≥ 4.5 for "Overall, the instructor was an effective teacher." question

Evaluation Instrument Details

- Likert scale:
 - 1=Never, 2=Rarely, 3=Sometimes, 4=Usually, 5=Always, or
 - 1=Poor, 2=Fair, 3=Good, 4=Very Good, 5=Excellent, or
 - 1=Strongly Disagree, 2=Disagree, 3=Neither Disagree/Agree, 4=Agree, 5=Strongly Agree
- Number of Likert Scale Questions: 6 Course-Level Questions and 2 Instructor-Level Questions

Custom Questions: Custom questions will not be included in OE's review of course evaluation results.

Graduate Program: In order for graduate courses/instructors to be identified as "warranting further review" or "worthy of recognition", student response rates on course evaluations must be approximately 80% for courses with 10 or fewer students, and approximately 60% for courses with 11 or more students.

^{*}Course Directors identify instructors to be evaluated. There is no minimum number of contact hours required to be evaluated.

[†]If an instructor was evaluated in more than one course in a degree program, s/he is only counted once per course type.

^{*}If an instructor met "warrants further review" criteria more than once in a degree program, s/he is only counted once per course type.

[¶]If an instructor met "worthy of recognition" criteria more than once in a degree program, s/he is only counted once per course type.

[§]Academic description identifies PharmD year and MS program type ("Res" for residential and "Olo" for online only).

[&]quot;Type "Req" indicates a required course and "Elec" indicates an elective course.